



Tempest 500 is a versatile 500 lumen lantern with spot/flashlight features, multiple beam patterns, red mode, and folding metal hanging hooks.








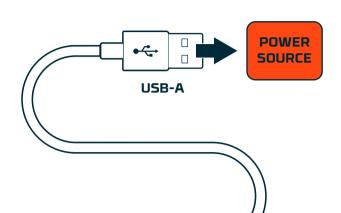


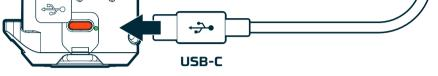




### **CHARGING INSTRUCTIONS** To charge, connect the light to a power source using the included USB cable.







## **CHARGING INDICATOR**

The LED light near the charging port serves as the charging status indicator while the light is plugged in.



Solid Red: Charging Solid Green: Fully Charged

The light will function while charging, however performance may be reduced and charging times will be increased.



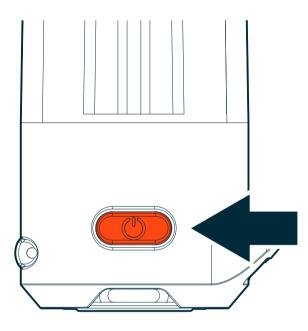
 $\bigcirc$ 



# **SPOTLIGHT** Go the distance with up to a 90-yard beam

# **RED LIGHT** Conserve your night vision





## **OPERATION**

Press the power button to cycle through light modes:

120° HIGH > 360° HIGH > RED HIGH > SPOT HIGH > OFF

After 8 seconds of no button activity, the next press will turn off the light.

#### **BRIGHTNESS/DIMMING**

All light modes have continuous dimming and brightening cycling with memory. When ON, press and hold power button to activate dimming; release to set desired brightness.

DIRECT-TO-RED/ECO MODE From OFF, press and hold the power button to activate RED LOW mode. Press the button again within 8 seconds to cycle through LOW lantern modes:

#### RED LOW > 360° ECO > 360° LOW > 120° LOW > OFF

MODES	<b>OUTPUT</b> (Lumens)	<b>RUN TIME</b> (Hours)	BEAM DISTANCE (Meters/Yards)
360° HIGH	500	3.5	18/19
360° LOW	100	7.5	8/8
360° ECO	12	96	4/4
120° HIGH	200	8.5	18/19
120° LOW	32	22	8/8
SPOT HIGH	200	8	83/90
SPOT LOW	40	12	40/43
<b>RED HIGH</b>	✓	~	~
<b>RED LOW</b>	~	~	~





Carry, Attach, Hang





Built to perform in extremely rainy and wet conditions

## **PRODUCT GUARANTEE**



If you experience a problem, please do not return to your local store. Contact our Customer Service team at **800-255-6061** or <u>NEBOLIGHTS.com</u>

For more information, detailed video instructions, and warranty registration, visit **NEBOLIGHTS.com**