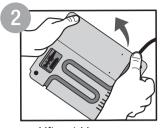
## TRUCK FLAT TIRE REPAIR KIT SEALANT INSTRUCTIONS

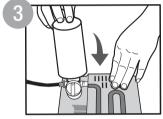
## **CARTRIDGE REMOVAL**



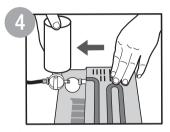
Unwrap air/sealant hose.



Lift cartridge cover.




Rotate cartridge to upright position.



Pull cartridge out horizontally.


## **CARTRIDGE INSTALLATION**



Slide in sealant refill cartridge in upright position.



Rotate cartridge into down position.



Press on cover to close.



Wrap air/sealant hose for storage.